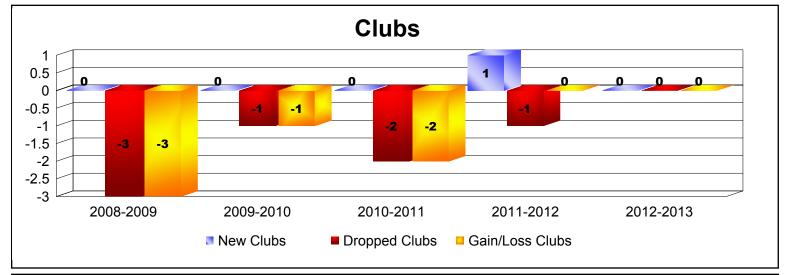
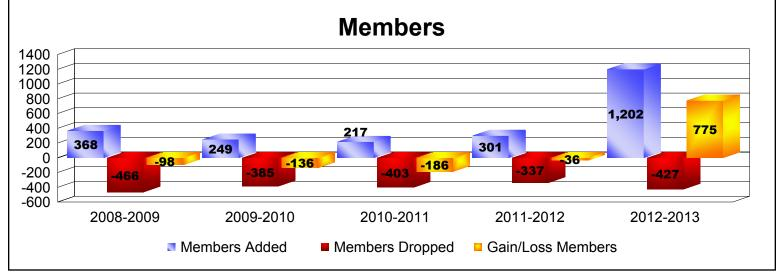
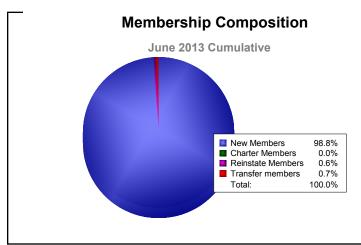
District 334 B

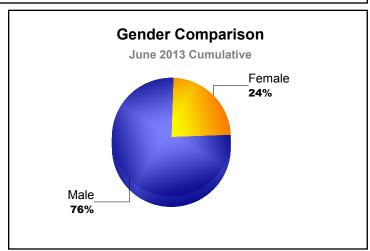
As of June 2013 Cumulative

Year	New Clubs	Dropped Clubs	Gain/ Loss Clubs	New Members	Charter Members	Reinstate Members	Transfer Members	Total Member Added	Total Members Dropped	Gain/ Loss Members
2008-2009	0	-3	-3	360	6	1	1	368	-466	-98
2009-2010	0	-1	-1	237	0	2	10	249	-385	-136
2010-2011	0	-2	-2	211	0	3	3	217	-403	-186
2011-2012	1	-1	0	267	30	2	2	301	-337	-36
2012-2013	0	0	0	1187	0	7	8	1202	-427	775
Average	0	-1	-1	452	7	3	5	467	-404	64









MBR0065 Page 1 of 1 9/12/2013 11:20:06AM